

SALASHAN BUILDING

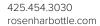
6943 Salashan Parkway, Ferndale, WA 98248

Brian Stewart

425.289.2222 brians@rosenharbottle.com

Stossi Tsantilas

425.279.7943 stossit@rosenharbottle.com



PO Box 5003 Bellevue, WA 98009 - 5003



FULL WAREHOUSE BUILDING AVAILABLE

12,805 SF - 25,862 SF

FEATURES:

- Clear-span warehouse
- Fully insulated
- 4 Grade-level doors
- 4 Dock-highs doors with levelers
- Covered loading docks
- 1,000-Amp 480 Volts 3-phase power available
- Wet sprinkler system



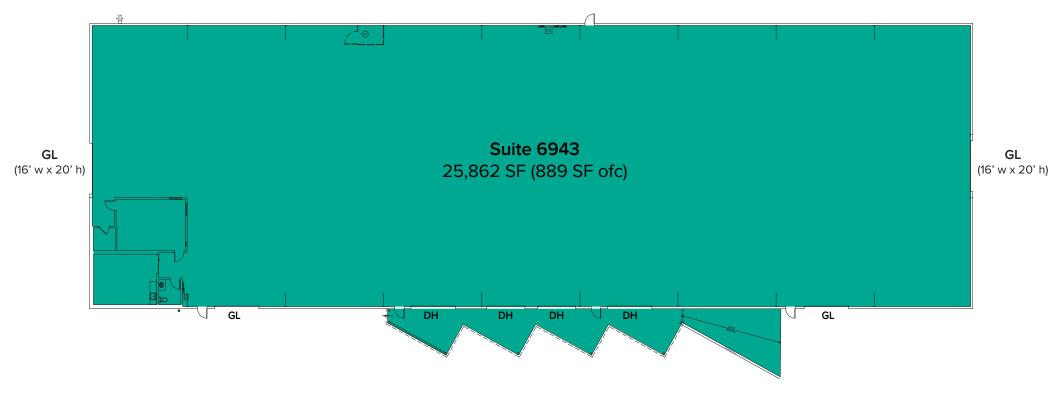






FLOOR PLAN (AS-IS)

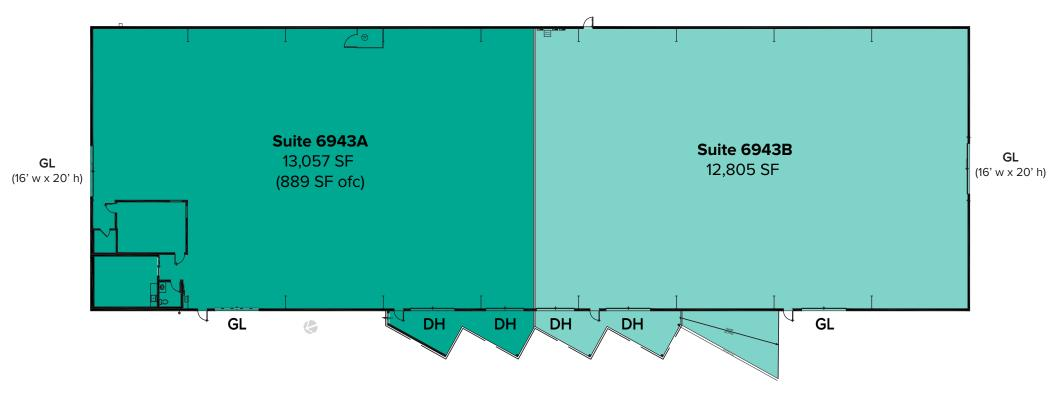
Suite	Square Feet	Rate	Notes
6943	25,862 SF (889 SF ofc)	\$0.78/SF, NNN	Warehouse with office area, 1 restroom, 2 oversized (16' w x 20' h) grade-level roll-up doors, 2 grade-level roll-up doors, and 4 covered dock-high doors. Available 9/16/2022.





FLOOR PLAN (SAMPLE PLAN)

Suite	Square Feet	Rate	Notes
6943A	13,057 SF (889 SF ofc)	Call Agents	Warehouse with office area, 1 restroom, 1 oversized (16' w x 20' h) grade-level roll-up door, 1 grade-level roll-up door, and 2 covered dock-high doors. Available 9/16/2022.
6943B	12,805 SF	Call Agents	Warehouse with 1 oversized (16' w \times 20' h) grade-level roll-up door, 1 grade-level roll-up door, and 2 covered dock-high doors. Available 9/16/2022.





LOCATION MAP



