

KENT BUSINESS CENTER, BUILDING A & B

25316 - 25530 74th Avenue S | Kent, WA

Grant Rubenstein 425.289.2220

grant@rosenharbottle.com

Stossi Tsantilas

425.279.7943 stossit@rosenharbottle.com

425.454.3030 rosenharbottle.com PO Box 5003 Bellevue, WA 98009 - 5003









The information provided herein has been obtained from sources believed to be reliable, but no representation or warranty, express or implied, is made with respect to the accuracy or completeness of any such information. Each prospective buyer or tenant should independently investigate, evaluate and verify all information provided herein and any other matters deemed material. Please consult your attorney, tax advisor or other professional advisor. The terms of sale or lease set forth herein are subject to change or withdrawal at any time and without notice.

HIGH-IMAGE OFFICE/ WAREHOUSE/FLEX SPACES 1,624 SF - 4,080 SF Available

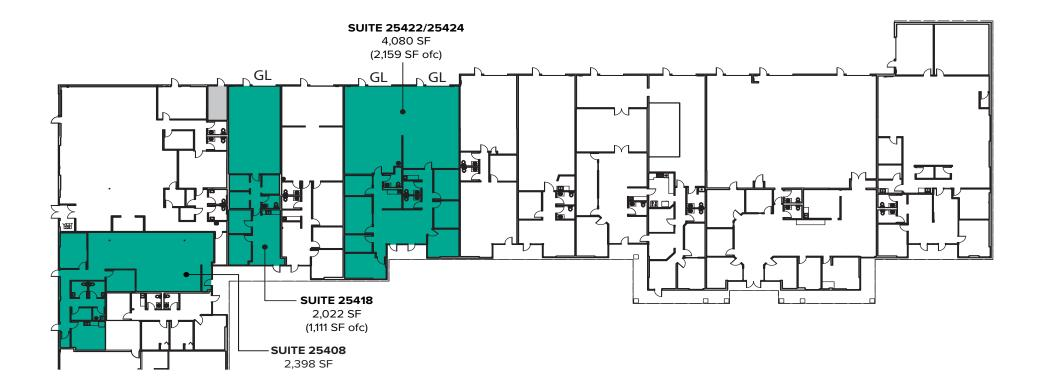
LOCATION FEATURES:

- Landlord Flexible on Office/Warehouse Ratios
- Varying Suite Sizes Ready to Lease
- Grade-Level Loading Doors
- Direct Entry to Suites
- 2.86/1,000 SF Parking Ratio
- Quick Access to State Route 167, SR 516 & Downtown
- Close-by Kent Station, Retail and Restaurant Amenities



BUILDING A FLOOR PLAN

Suite	Square Feet	Rate	Notes
25408	2,398 SF	\$15.00/SF, NNN	Office space with 2 private offices, 2 restrooms, open work area, and kitchenette. Available now.
25418	2,022 SF (1,111 SF ofc)	Call Agents	Warehouse/Office space with private offices, reception area, 1 restroom, open warehouse area, and 1 grade-level roll-up door. Available now.
25422/25424	4,080 SF (2,159 SF ofc)	Call Agents	Warehouse/Office space with private offices, conference room, 3 restrooms, kitchenette, open warehouse area, and 2 grade-level roll-up doors. Available now for Sublease through 5/31/25.

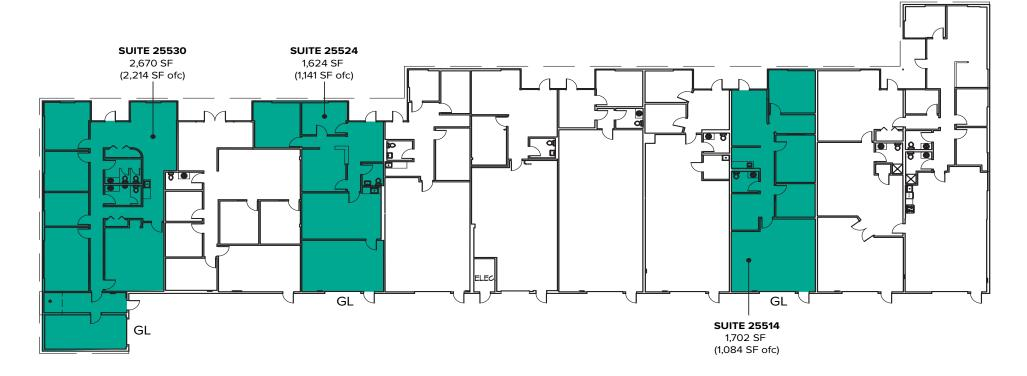


The information provided herein has been obtained from sources believed to be reliable, but no representation or warranty, express or implied, is made with respect to the accuracy or completeness of any such information. Each prospective buyer or tenant should independently investigate, evaluate and verify all information provided herein and any other matters deemed material. Please consult your attorney, tax advisor or other professional advisor. The terms of sale or lease set forth herein are subject to change or withdrawal at any time and without notice.



BUILDING B FLOOR PLAN

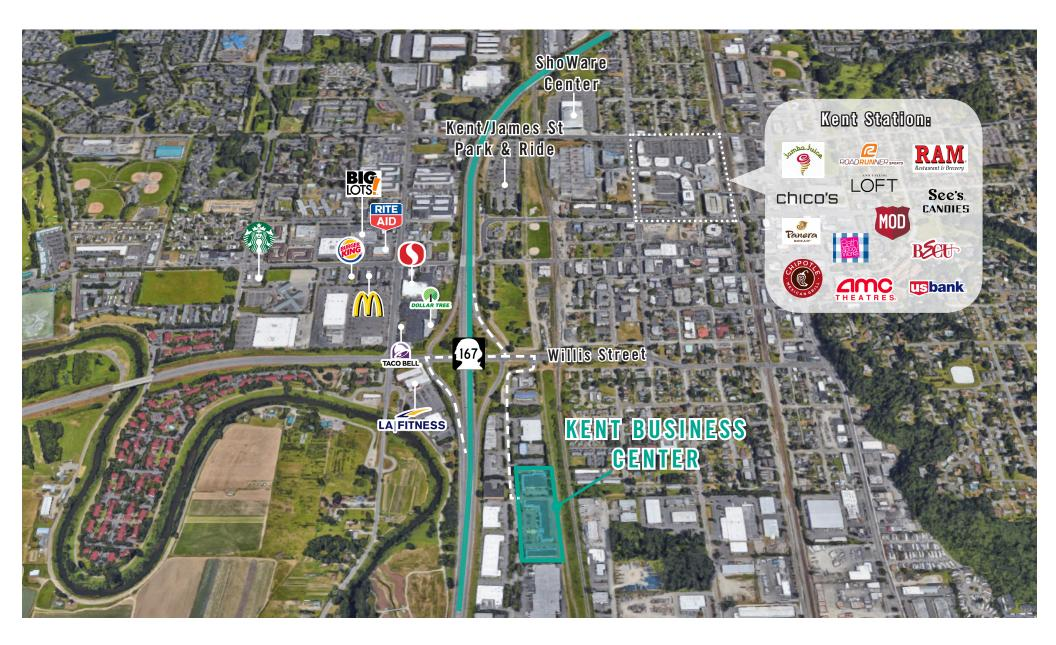
Suite	Square Feet	Rate	Notes
25514	1,702 SF (1,084 SF ofc)	Call Agents	Warehouse/Office space with several private offices, 1 restroom, kitchenette, open warehouse area, and 1 grade-level roll-up door. Available now.
25524	1,624 SF (1,141 SF ofc)	Call Agents	Warehouse/Office space with reception area, two private offices, 1 restroom, kitchenette, open warehouse area, and 1 grade-level roll-up door. Available with 60 days' notice.
25530	2,670 SF (2,214 SF ofc)	Call Agents	Endcap, warehouse/office space with private offices, 2 restrooms, kitchenette, open warehouse area, and 1 grade-level roll-up door. Available now for Sublease through 1/31/24.



The information provided herein has been obtained from sources believed to be reliable, but no representation or warranty, express or implied, is made with respect to the accuracy or completeness of any such information. Each prospective buyer or tenant should independently investigate, evaluate and verify all information provided herein and any other matters deemed material. Please consult your attorney, tax advisor or other professional advisor. The terms of sale or lease set forth herein are subject to change or withdrawal at any time and without notice.



LOCATION MAP





PO Box 5003 Bellevue, WA 98009 - 5003

