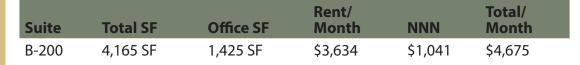
Airport Commerce Center

11604 - 11710 AIRPORT ROAD, EVERETT, WA 98204









For more information, contact:

ROSEN~HARBOTTLE
COMMERCIAL REAL ESTATE

Grant Rubenstein

(425) 289-2220 grant@rosenharbottle.com

Caleb Farnworth, CCIM

(425) 289-2235 calebf@rosenharbottle.com

www.rosenharbottle.com

FEATURES:

- 2 Oversized GL Doors | 22' Clear Height
- 2 POs, 2 RRs, Conference Room
- 760 SF 1st Floor Office | 665 SF 2nd Floor Office
- 22'Clear Height | Electrical Distribution Throughout
- Located Near Paine Field and Highway 99
- Frontage on Airport Road
- BP Zoning
- Concrete Tilt-Up Construction
- Great South Everett Location

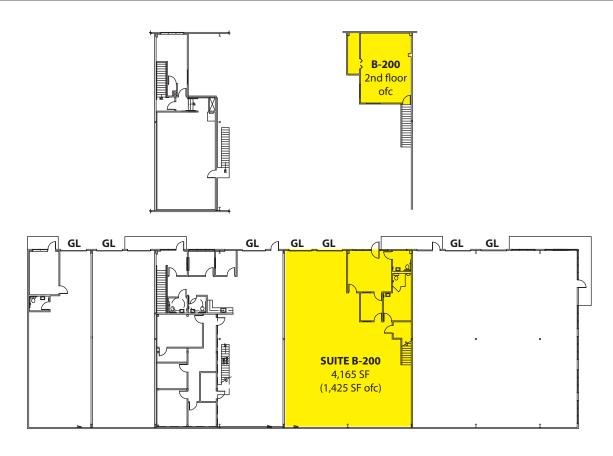
Rosen~Harbottle Commercial Real Estate | P.O. Box 5003 Bellevue, WA 98009-5003 phone: (425) 454-3030 fax: (425) 454-6705 | www.rosenharbottle.com

The information provided has been obtained from sources believed reliable. While we do not doubt its accuracy, we have not verified and make no guarantee, warranty or representation about it. It is your sole responsibility to independently confirm its accuracy and completeness.

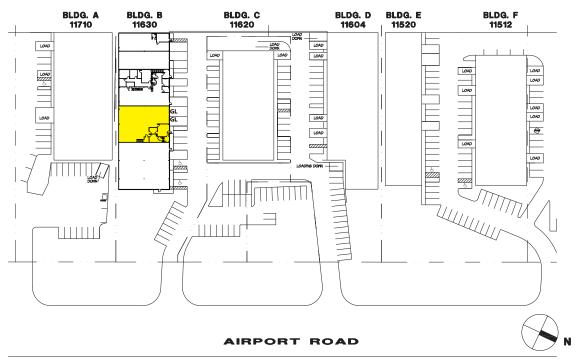
Airport Commerce Center

11604 - 11710 AIRPORT ROAD, EVERETT, WA 98204

Building B



Site Plan

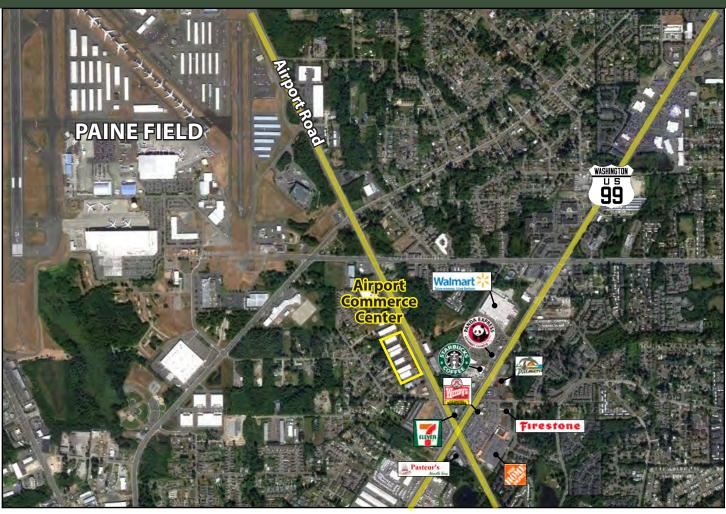


Rosen~Harbottle Commercial Real Estate | P.O. Box 5003 Bellevue, WA 98009-5003 phone: (425) 454-3030 fax: (425) 454-6705 | www.rosenharbottle.com



Airport Commerce Center

11604 - 11710 AIRPORT ROAD, EVERETT, WA 98204

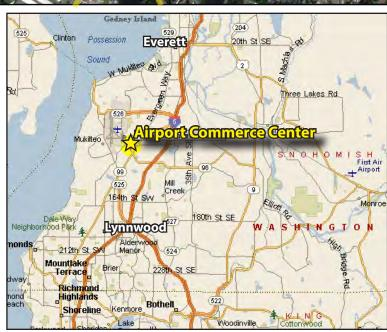


For more information, contact:

ROSEN~HARBOTTLE
COMMERCIAL REAL ESTATE

Grant Rubenstein (425) 289-2220 grant@rosenharbottle.com

Caleb Farnworth, CCIM (425) 289-2235 calebf@rosenharbottle.com www.rosenharbottle.com



Rosen~Harbottle Commercial Real Estate | P.O. Box 5003 Bellevue, WA 98009-5003 phone: (425) 454-3030 fax: (425) 454-6705 | www.rosenharbottle.com