

MEADOW CREEK OFFICE PARK

22500 - 22619 SE 64th Place | Issaquah, WA

Brian Stewart

425.289.2222 brians@rosenharbottle.com

425.454.3030 rosenharbottle.com





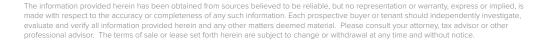


CLASS A OFFICE SPACES AVAILABLE

1,386 SF - 4,759 SF Available

OFFICE PARK DETAILS:

- Minutes from Costco Headquarters
- Amazing Location off I-90 at Front St/E Lake Sammamish Pkwy
- Nearby Amenities Include Retailers, Grocers, Restaurants, Hospital & Parks
- Park-Like, Campus Setting with Free Surface Parking





BUILDING C (22530)

Suite

C-220/230

Square Feet Rate 1.624 SF **Call Agent** Second floor office with 4 private offices, break room with kitchenette, reception area, open office area, and a balcony. Available for Sublease with 30 days' notice. Broker Bonus for Sublease: \$2.00/SF/YR Suite C-220/230 1,624 SF

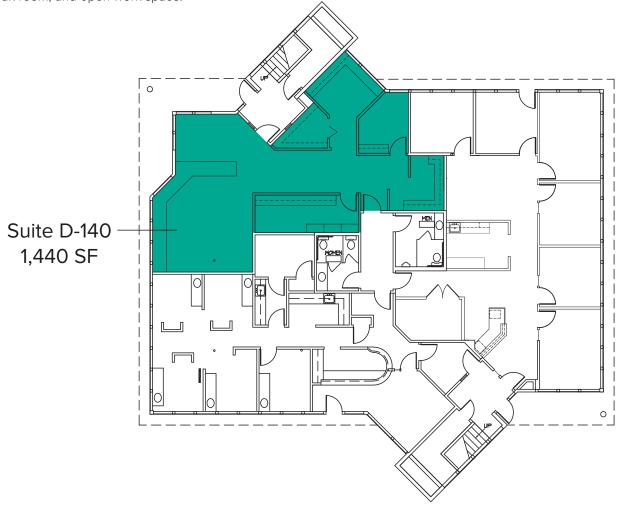


The information provided herein has been obtained from sources believed to be reliable, but no representation or warranty, express or implied, is made with respect to the accuracy or completeness of any such information. Each prospective buyer or tenant should independently investigate, evaluate and verify all information provided herein and any other matters deemed material. Please consult your attorney, tax advisor or other professional advisor. The terms of sale or lease set forth herein are subject to change or withdrawal at any time and without notice.

BUILDING D (22526) FIRST LEVEL FLOOR PLAN

Available Now.



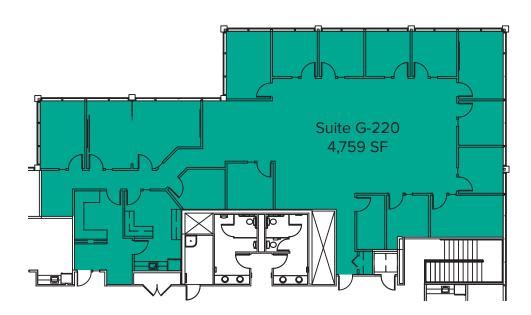


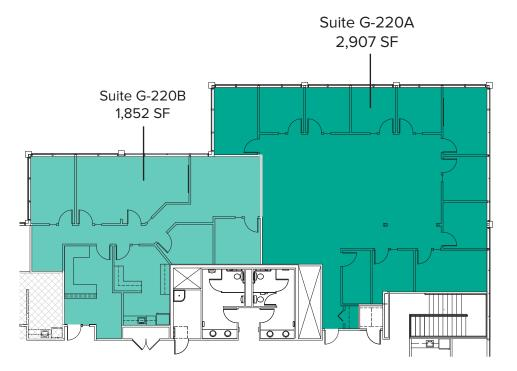
ROSEN HARBOTTLE

The information provided herein has been obtained from sources believed to be reliable, but no representation or warranty, express or implied, is made with respect to the accuracy or completeness of any such information. Each prospective buyer or tenant should independently investigate, evaluate and verify all information provided herein and any other matters deemed material. Please consult your attorney, tax advisor or other professional advisor. The terms of sale or lease set forth herein are subject to change or withdrawal at any time and without notice.

BUILDING G (22500) Second Level Floor Plan

Suite	Square Feet	Rate	Notes
G-220	1,852 SF - 4,759 SF	\$29.00/SF, NNN	Second floor office with private rooms, conference room, reception/lobby area, break room with a kitchenette, and 2 entrances. Space is divisible. Available with 60 days' notice.





Sample Floor Plan

As-Is Floor Plan

The information provided herein has been obtained from sources believed to be reliable, but no representation or warranty, express or implied, is made with respect to the accuracy or completeness of any such information. Each prospective buyer or tenant should independently investigate, evaluate and verify all information provided herein and any other matters deemed material. Please consult your attorney, tax advisor or other professional advisor. The terms of sale or lease set forth herein are subject to change or withdrawal at any time and without notice.

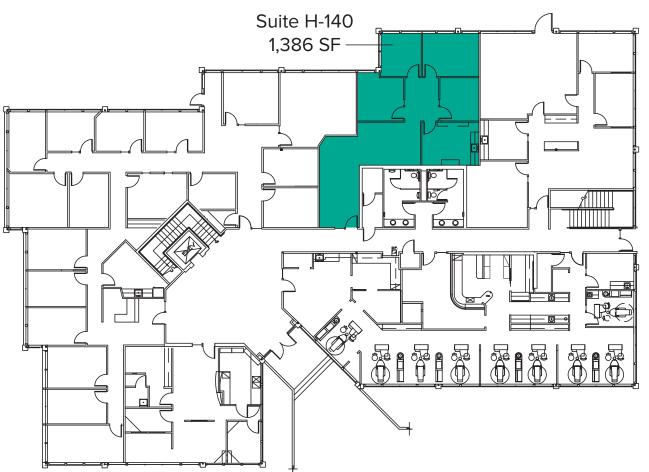


BUILDING H (22525)

Suite **Square Feet** Rate 1,386 SF H-140

Call Agent

First floor office with 4 private offices, break room with kitchenette, and open office area. Available for Sublease with 60 days' notice.



The information provided herein has been obtained from sources believed to be reliable, but no representation or warranty, express or implied, is made with respect to the accuracy or completeness of any such information. Each prospective buyer or tenant should independently investigate, evaluate and verify all information provided herein and any other matters deemed material. Please consult your attorney, tax advisor or other professional advisor. The terms of sale or lease set forth herein are subject to change or withdrawal at any time and without notice.









PO Box 5003 Bellevue, WA 98009 - 5003



LOCATION MAP

