

# GATEWAY POINTE BUSINESS PARK

### 2601 - 2715 Jahn Ave NW | Gig Harbor, WA

#### Caleb Farnworth, CCIM 425.289.2235 calebf@rosenharbottle.com

#### Mike Armanious, CCIM

253.988.6115 marmanious@kw.com

425.454.3030 rosenharbottle.com PO Box 5003 Bellevue, WA 98009 - 5003







### **LOW PRICES IN GIG HARBOR** 728 SF - 8,084 SF Available

#### IDEAL USES:

- Small Church
- Office/Medical
- Showroom
- Education / Training

Fitness Center/Recreation Uses

Boutique Store/Salon

•

#### FEATURES:

- On-Site Amenities: Deli, Exercise Facility & Daycare
- High Visibility to 70,000+ Cars/Day on Highway 16
- View of Narrows Bridge & Olympic Mountains
- 4 Stalls / 1,000 SF Parking Ratio
- Vaulted Ceilings with Skylights
- Heating and Air Conditioning Throughout



# **SUITE DETAILS**

| Suite   | Square Feet         | Rent          |
|---------|---------------------|---------------|
| A-4     | 1,395 SF - 2,933 SF | \$2,151/Month |
| A-6     | 1,538 SF - 2,933 SF | \$2,371/Month |
| A-11    | 760 SF - 1,488 SF   | \$1,267/Month |
| A-12    | 728 SF - 1,488 SF   | \$1,213/Month |
| C-7     | 767 SF - 1,543 SF   | \$1,278/Month |
| C-8     | 776 SF - 1,543 SF   | \$1,293/Month |
| C 10-12 | 2,853 SF            | \$4,755/Month |
| F-05    | 1,362 SF            | \$2,100/Month |
| Н 06    | 2,940 SF - 8,084 SF | Call Agent    |
| H 07-12 | 5,144 SF - 8,084 SF | Call Agent    |

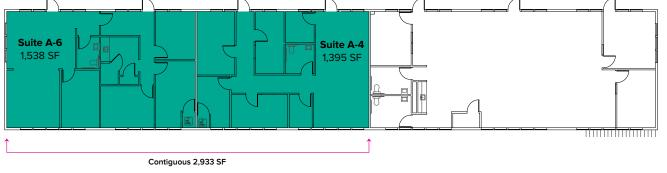






# **FLOOR PLAN**

| Suite | Square Feet         | Rent          | Notes  |
|-------|---------------------|---------------|--|
| A-4   | 1,395 SF - 2,933 SF | \$2,151/Month | Second floor suite. 6 POs, 1 restroom, and open area. Contiguous with Suite A-6 for a total of 2,933 SF. <b>Availale 7/1/20.</b>   |
| A-6   | 1,538 SF - 2,933 SF | \$2,371/Month | Second floor, end cap suite. 4 POs, 1 restroom, break room with kitchenette, and open area. Contiguous with Suite A-4 for a total of 2,933 SF. <b>Available 11/1/20.</b> |
|       | $\square$           |               |  |



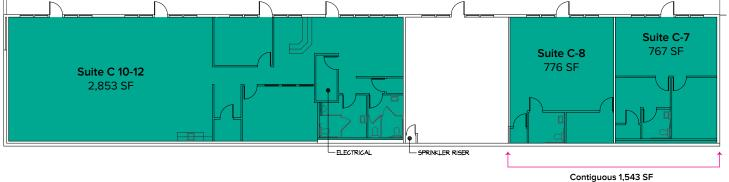
| Suite | Square Feet          | Rent                 | Notes   |
|-------|----------------------|----------------------|---|
| A-11  | 760 SF - 1,488 SF    | \$1,267/Month        | First floor suite with open work area, 1 restroom, and kitchenette. Contiguous with Suite A-12 for a total of 1,488 SF. <b>Available Now.</b> |
| A-12  | 728 SF - 1,488 SF    | \$1,213/Month        | First floor suite with open work area and reception area. Contiguous with Suite A-11 for a total of 1,488 SF. <b>Available Now.</b>           |
|       | Suite A-12<br>728 SF | Suite A-11<br>760 SF |   |



425.454.3030 rosenharbottle.com

# **FLOOR PLAN**

| Suite   | Square Feet | Rent          | Notes   |
|---------|-------------|---------------|---|
| C-7     | 767 SF      | \$1,278/Month | First floor, end cap suite. 2 POs, 1 restroom, and open office area. Contiguous with Suite C-8 for a total of 1,543 SF. <b>Available now.</b> |
| C-8     | 776 SF      | \$1,293/Month | First floor suite. 1 PO, 1 restroom, and open office area. Contiguous with Suite C-7 for a total of 1,543 SF. <b>Available now.</b>           |
| C 10-12 | 2,853 SF    | \$4,755/Month | Former finess studio space with open work area, reception area, 2 private rooms, and 2 restrooms. <b>Available now.</b>                       |
|         |             | Λ             |   |



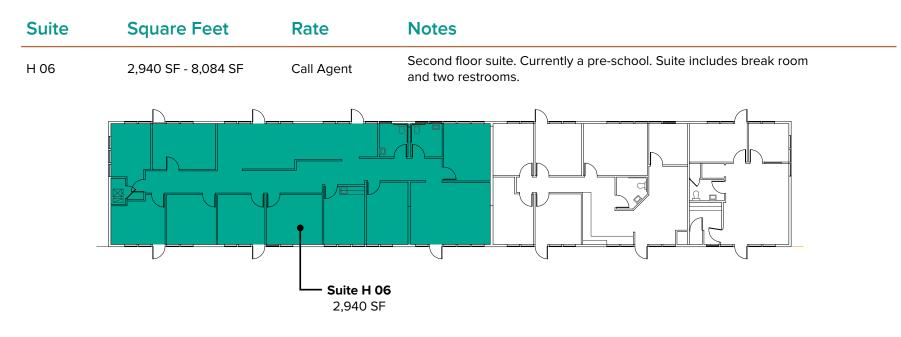
 Suite
 Square Feet
 Rent
 Notes

 F-05
 1,362 SF
 \$2,100/Month
 Second floor suite. Open area. Suite includes 1 restroom. Available now.

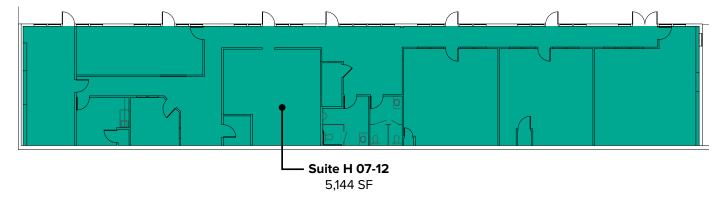


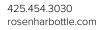
425.454.3030 rosenharbottle.com PO Box 5003 Bellevue, WA 98009 - 5003

# **FLOOR PLAN**



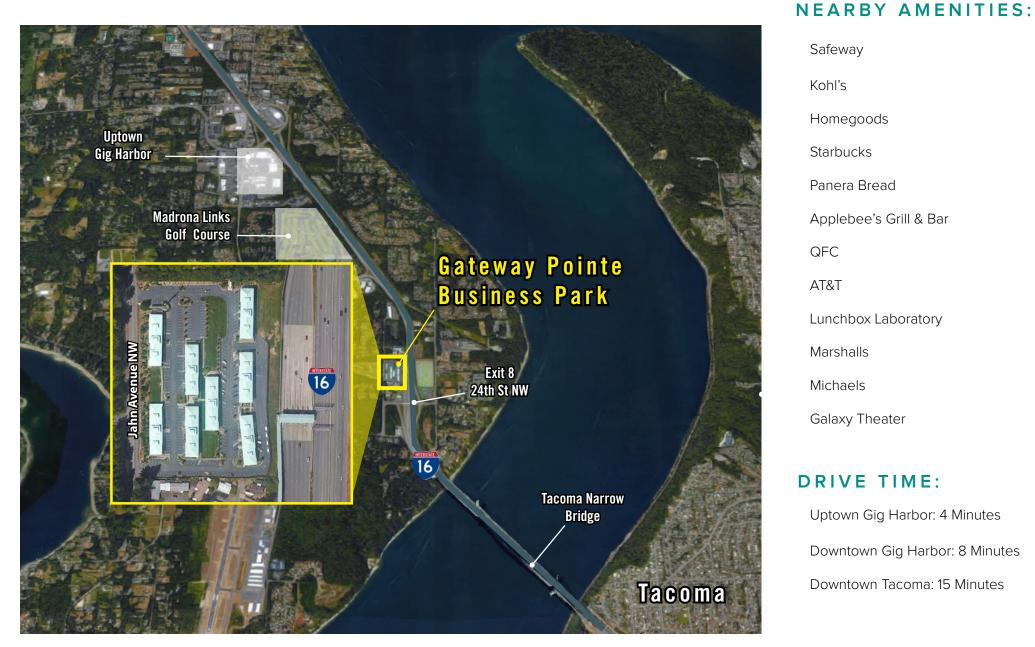
| Suite   | Square Feet         | Rate       | Notes   |
|---------|---------------------|------------|---|
| H 07-12 | 5,144 SF - 8,084 SF | Call Agent | First floor suite. Currently a pre-school. Suite includes break room and two restrooms. |







### LOCATION MAP



425.454.3030 rosenharbottle.com

