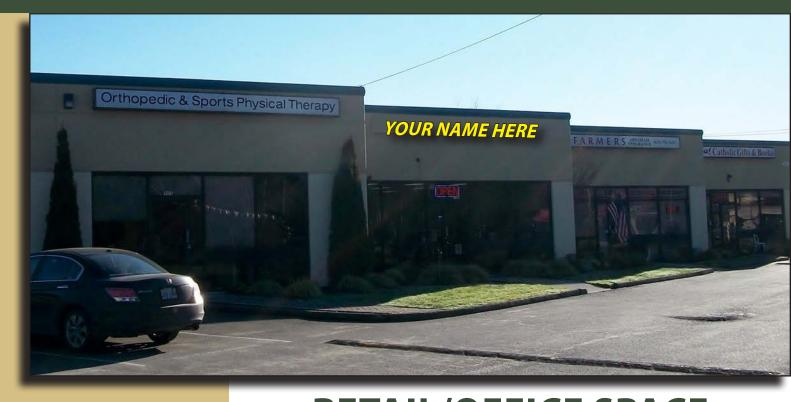
NORTHCREEK BUSINESS PARK

17901 Bothell-Everett Highway, Bothell, WA 98012





RETAIL/OFFICE SPACE 860 SF - 2,234 SF Available \$18.50/SF, NNN

FEATURES:

- Exposure to Bothell-Everett Highway
- Monument & Pylon Signage Available
- High-Image, Ample Glass
- Quality Concrete-Tilt, High-Tech Building
- Grade-Level Loading

For more information, contact:

ROSEN~HARBOTTLE COMMERCIAL REAL ESTATE

Brian Stewart

(425) 289-2222 brians@rosenharbottle.com

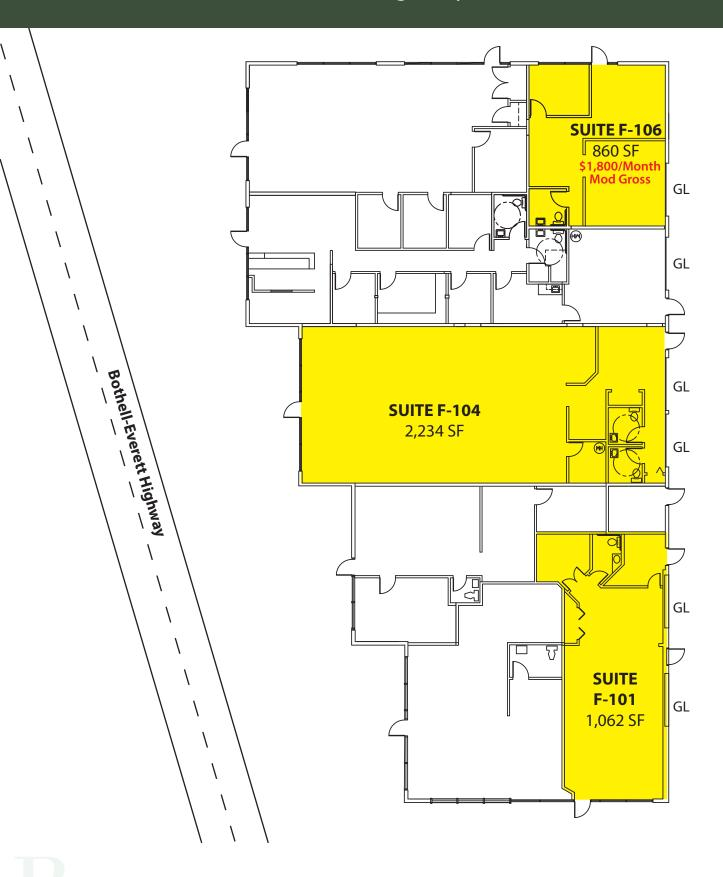
www.rosenharbottle.com

Rosen~Harbottle Commercial Real Estate | P.O. Box 5003 Bellevue, WA 98009-5003 phone: (425) 454-3030 fax: (425) 454-6705 | www.rosenharbottle.com

The information provided has been obtained from sources believed reliable. While we do not doubt its accuracy, we have not verified and make no guarantee, warranty or representation about it. It is your sole responsibility to independently confirm its accuracy and completeness.

NORTHCREEK BUSINESS PARK

17901 Bothell-Everett Highway, Bothell, WA 98012





Rosen~Harbottle Commercial Real Estate | P.O. Box 5003 Bellevue, WA 98009-5003 phone: (425) 454-3030 fax: (425) 454-6705 | www.rosenharbottle.com

The information provided has been obtained from sources believed reliable. While we do not doubt its accuracy, we have not verified and make no guarantee, warranty or representation about it. It is your sole responsibility to independently confirm its accuracy and completeness.

NORTHCREEK BUSINESS PARK

17901 Bothell-Everett Highway, Bothell, WA 98012





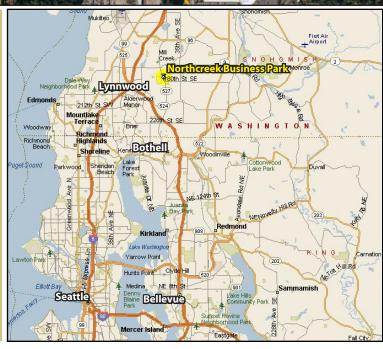
For more information, contact:

ROSEN~HARBOTTLE
COMMERCIAL REAL ESTATE

Brian Stewart

(425) 289-2222 brians@rosenharbottle.com

www.rosenharbottle.com



Rosen~Harbottle Commercial Real Estate | P.O. Box 5003 Bellevue, WA 98009-5003 phone: (425) 454-3030 fax: (425) 454-6705 | www.rosenharbottle.com