11810-11824 North Creek Parkway N, Bothell, WA 98011





For more information, contact:

ROSEN~HARBOTTLE COMMERCIAL REAL ESTATE

Brian Stewart (425) 289-2222 brians@rosenharbottle.com

Caleb Farnworth, CCIM (425) 289-2235 calebf@rosenharbottle.com

www.rosenharbottle.com

OFFICE, TECH/ASSEMBLY & FLEX \$14.00-\$16.50/SF, NNN

Bldg-Suite	Square Feet	Available
2-100	6,000 SF-24,705 SF	2/1/2015
Heavy power, HVAC throughout & versatile loading.		
1-101	3,975 SF-6,155 SF (3,975 SF ofc)	10/1/2014
Tech/assembly space with hood, plumbing. Office with POs, storage, break room, conference room.		
6-110	2,383 SF (1.800 SF ofc)	11/1/2014

Open office with multiple POs, direct access, small storage and GL door.

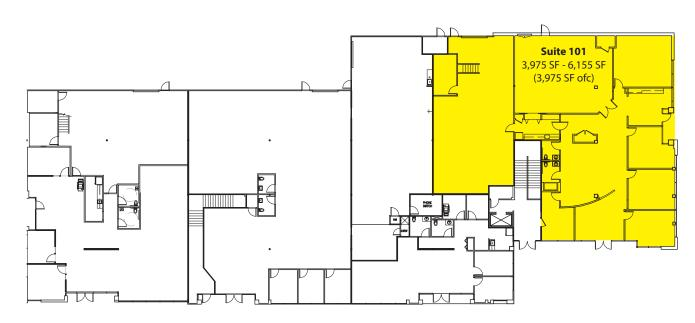
FEATURES:

- Great North Creek Location
 - Off I-405, Exit 24 in Bothell (King County)
- Nearby Amenities: Restaurants, Retail, Childcare, Hotel, & Sports Fields
- Jogging & Parcourse Trails along North Creek
- New Paint & Signage

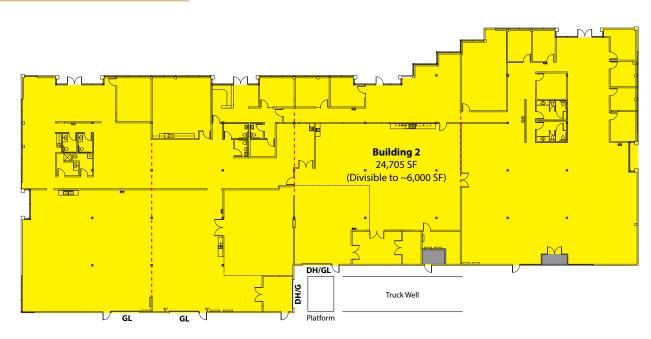
Rosen~Harbottle Commercial Real Estate | P.O. Box 5003 Bellevue, WA 98009-5003 phone: (425) 454-3030 fax: (425) 454-6705 | www.rosenharbottle.com

11810-11824 North Creek Parkway N, Bothell, WA 98011

Building 1



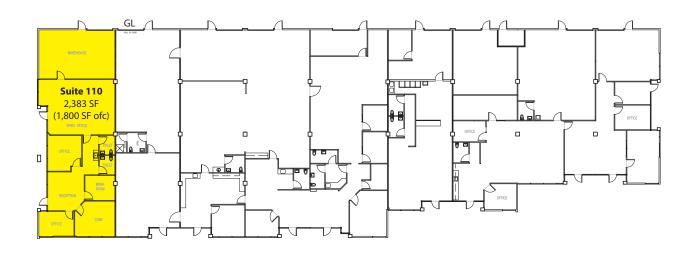
Building 2



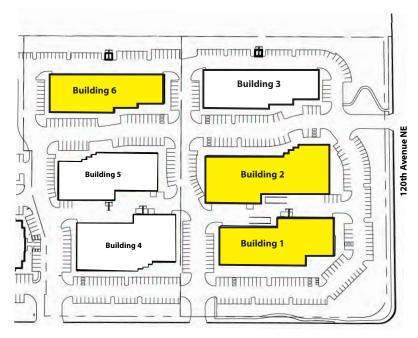
Rosen~Harbottle Commercial Real Estate | P.O. Box 5003 Bellevue, WA 98009-5003 phone: (425) 454-3030 fax: (425) 454-6705 | www.rosenharbottle.com

11810-11824 North Creek Parkway N, Bothell, WA 98011

Building 6




Site Plan



North Creek Parkway N

Rosen~Harbottle Commercial Real Estate | P.O. Box 5003 Bellevue, WA 98009-5003 phone: (425) 454-3030 fax: (425) 454-6705 | www.rosenharbottle.com

11810-11824 North Creek Parkway N, Bothell, WA 98011



Corporate Neighbors

- 1. AT&T
- 2. General Dynamics
- 3. Valeant Pharmaceuticals
- 4. AMEC
- 5. Google

- 6. AT&T
- 7. United Healthcare Services
- 8. Progressive, Banner Bank
- 9. Vertafore
- 10. State Farm

- 11. Talentwise
- 12. Tetra Tech
- 13. T-Mobile
- 14. Puget Sound Energy
- 15. HUB International

