

## FOR LEASE

## Fountain Plaza I & II

501 & 505 S 336TH ST, FEDERAL WAY, WA



## Class A Office Space in West Campus Federal Way

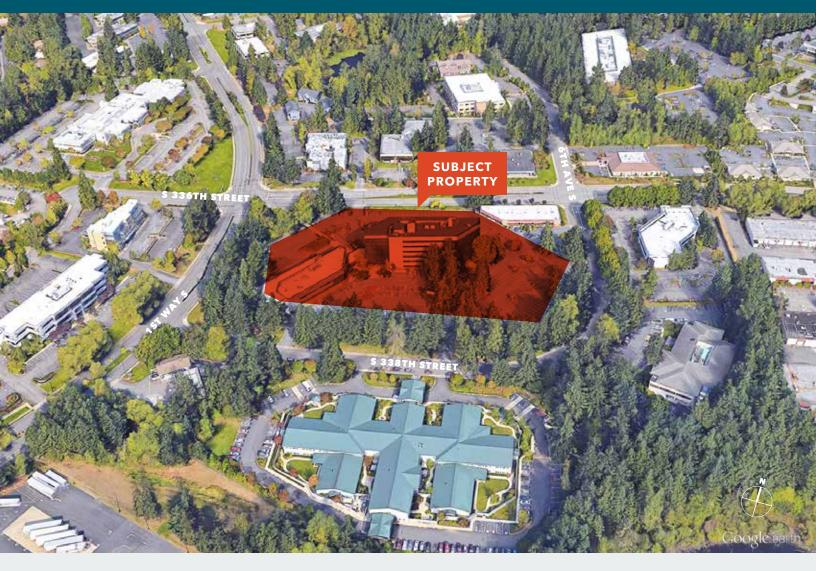
WILL FRAME 253.722.1412 will.frame@kidder.com MARK CLIREHUGH, SIOR, CCIM 253.722.1416 mark.clirehugh@kidder.com DREW FRAME 253.722.1433 drew.frame@kidder.com



### **FOR LEASE**

## Fountain Plaza I & II

501 & 505 S 336TH ST, FEDERAL WAY, WA



## Class "A" Office Space

**BUILDING I 625-6,455 SF** 

**BUILDING II** 1,149-7,323 SF

RATE \$23.50 PSF, per year, full service

PARKING surface parking at 4.7/1,000

**RENOVATIONS** 2017 renovations of lobby, common area, restrooms and building exterior

**LOCATED** on the corner of 336th & 1st, the hub of West Campus Office

ACCESS easy access to Hwy 18, Hwy 99 and I-5

WILL FRAME 253.722.1412 will.frame@kidder.com MARK CLIREHUGH, SIOR, CCIM 253.722.1416 mark.clirehugh@kidder.com DREW FRAME 253.722.1433 drew.frame@kidder.com





### **FOR LEASE**

# Fountain Plaza I & II

501 & 505 S 336TH ST, FEDERAL WAY, WA



WILL FRAME 253.722.1412 will.frame@kidder.com MARK CLIREHUGH, SIOR, CCIM 253.722.1416 mark.clirehugh@kidder.com **DREW FRAME**253.722.1433
drew.frame@kidder.com





501 & 505 S 336TH ST, FEDERAL WAY, WA

### Fountain Plaza I - Second Floor



### **BUILDING I AVAILABLE SPACE**

| Suite | SF       | Features           | Available |
|-------|----------|--------------------|-----------|
| 200   | 6,455 SF | 2nd floor location | NOW       |
| 320   | 2,646 SF | 3rd floor location | NOW       |
| 330   | 3,913 SF | 3rd floor location | NOW       |
| 413   | 625 SF   | 4th floor location | NOW       |
| 500   | 4,736 SF | 5th floor location | 09.2020   |
| 610   | 2,176 SF | 6th floor location | NOW       |

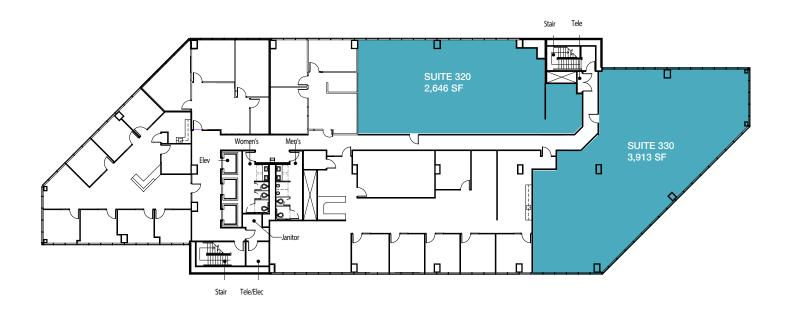
WILL FRAME 253.722.1412 will.frame@kidder.com MARK CLIREHUGH, SIOR, CCIM 253.722.1416 mark.clirehugh@kidder.com DREW FRAME 253.722.1433 drew.frame@kidder.com





501 & 505 S 336TH ST, FEDERAL WAY, WA

### Fountain Plaza I - Third Floor



### **BUILDING I AVAILABLE SPACE**

| Suite | SF       | Features           | Available |
|-------|----------|--------------------|-----------|
| 200   | 6,455 SF | 2nd floor location | NOW       |
| 320   | 2,646 SF | 3rd floor location | NOW       |
| 330   | 3,913 SF | 3rd floor location | NOW       |
| 413   | 625 SF   | 4th floor location | NOW       |
| 500   | 4,736 SF | 5th floor location | 09.2020   |
| 610   | 2,176 SF | 6th floor location | NOW       |
|       |          |                    |           |

WILL FRAME 253.722.1412 will.frame@kidder.com MARK CLIREHUGH, SIOR, CCIM 253.722.1416 mark.clirehugh@kidder.com DREW FRAME
253.722.1433
drew.frame@kidder.com

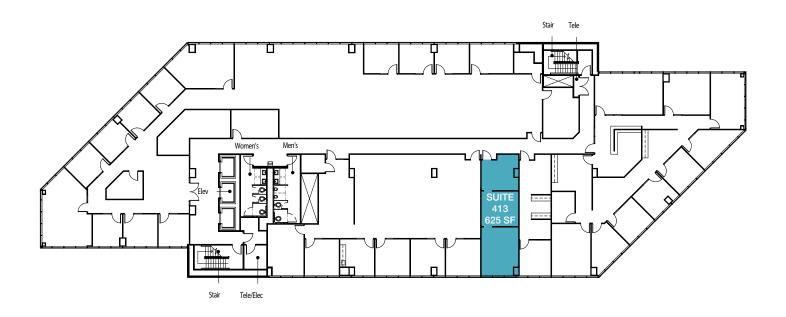
### KIDDER.COM

This information supplied herein is from sources we deem reliable. It is provided without any representation, warranty, or guarantee, expressed or implied as to its accuracy. Prospective Buyer or Tenant should conduct an independent investigation and verification of all matters deemed to be material, including, but not limited to, statements of income and expenses. Consult your attorney, accountant, or other professional advisor.



501 & 505 S 336TH ST, FEDERAL WAY, WA

### Fountain Plaza I - Fourth Floor



### **BUILDING I AVAILABLE SPACE**

| Suite | SF       | Features           | Available |
|-------|----------|--------------------|-----------|
| 200   | 6,455 SF | 2nd floor location | NOW       |
| 320   | 2,646 SF | 3rd floor location | NOW       |
| 330   | 3,913 SF | 3rd floor location | NOW       |
| 413   | 625 SF   | 4th floor location | NOW       |
| 500   | 4,736 SF | 5th floor location | 09.2020   |
| 610   | 2,176 SF | 6th floor location | NOW       |
|       |          |                    |           |

WILL FRAME 253.722.1412 will.frame@kidder.com MARK CLIREHUGH, SIOR, CCIM 253.722.1416 mark.clirehugh@kidder.com DREW FRAME
253.722.1433
drew.frame@kidder.com





501 & 505 S 336TH ST, FEDERAL WAY, WA

## Fountain Plaza I - Fifth Floor



### **BUILDING I AVAILABLE SPACE**

| Suite | SF       | Features           | Available |
|-------|----------|--------------------|-----------|
| 200   | 6,455 SF | 2nd floor location | NOW       |
| 320   | 2,646 SF | 3rd floor location | NOW       |
| 330   | 3,913 SF | 3rd floor location | NOW       |
| 413   | 625 SF   | 4th floor location | NOW       |
| 500   | 4,736 SF | 5th floor location | 09.2020   |
| 610   | 2,176 SF | 6th floor location | NOW       |
|       |          |                    |           |

WILL FRAME 253.722.1412 will.frame@kidder.com MARK CLIREHUGH, SIOR, CCIM 253.722.1416 mark.clirehugh@kidder.com **DREW FRAME**253.722.1433
drew.frame@kidder.com

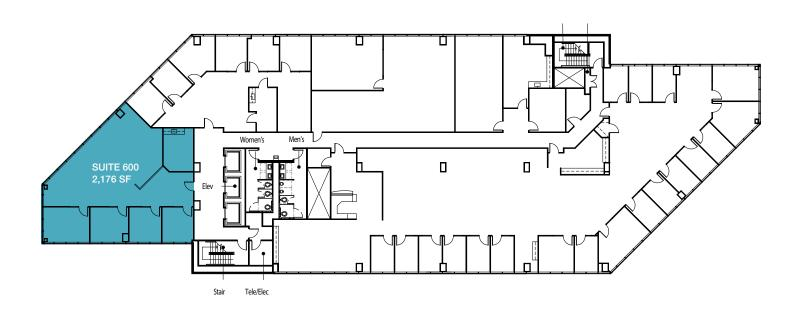
#### KIDDER.COM

This information supplied herein is from sources we deem reliable. It is provided without any representation, warranty, or guarantee, expressed or implied as to its accuracy. Prospective Buyer or Tenant should conduct an independent investigation and verification of all matters deemed to be material, including, but not limited to, statements of income and expenses. Consult your attorney, accountant, or other professional advisor.



501 & 505 S 336TH ST, FEDERAL WAY, WA

### Fountain Plaza I - Sixth Floor



### **BUILDING I AVAILABLE SPACE**

| 610   | 2,176 SF | 6th floor location | NOW       |
|-------|----------|--------------------|-----------|
| 500   | 4,736 SF | 5th floor location | 09.2020   |
| 413   | 625 SF   | 4th floor location | NOW       |
| 330   | 3,913 SF | 3rd floor location | NOW       |
| 320   | 2,646 SF | 3rd floor location | NOW       |
| 200   | 6,455 SF | 2nd floor location | NOW       |
| Suite | SF       | Features           | Available |

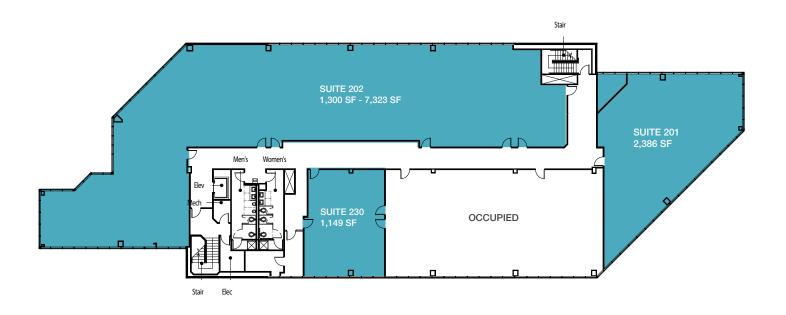
WILL FRAME 253.722.1412 will.frame@kidder.com MARK CLIREHUGH, SIOR, CCIM 253.722.1416 mark.clirehugh@kidder.com DREW FRAME 253.722.1433 drew.frame@kidder.com





501 & 505 S 336TH ST, FEDERAL WAY, WA

### Fountain Plaza II - Second Floor



#### **BUILDING II AVAILABLE SPACE**

| Suite | SF                  | Features           | Available |
|-------|---------------------|--------------------|-----------|
| 201   | 2,368 SF            | 2nd floor location | NOW       |
| 202   | 1,300 SF - 7,323 SF | 2nd floor location | NOW       |
| 230   | 1,149 SF            | 2nd floor location | NOW       |

WILL FRAME 253.722.1412 will.frame@kidder.com MARK CLIREHUGH, SIOR, CCIM 253.722.1416 mark.clirehugh@kidder.com DREW FRAME 253.722.1433 drew.frame@kidder.com



